# Behavior-driven Query Similarity Prediction based on **Pre-trained Language Models for E-Commerce Search**

Yupin Huang Amazon Palo Alto, USA

Han Cheng Amazon Palo Alto, USA

Jiri Gesi University of California, Irvine Irvine, USA

> Kai Zhong Amazon Palo Alto, USA

Qingjun Cui Amazon Palo Alto, USA Vamsi Salaka Amazon Palo Alto, USA

Amazon New York, USA

Vivek Mittal Amazon Palo Alto, USA

Xinyu Hong

## ABSTRACT

Pre-trained language models (PLM) excel at capturing semantic similarity in language, while in e-commerce, customer shopping behavior data (e.g., clicks, add-to-cart, purchases) helps establish connections between similar queries based on behavior on products. This work addressed the challenges of using sparse behavior data to build a robust query-to-query similarity prediction model and apply it to a product search ranking system. Our contributions include a straightforward method for data generation, testing different model structures on both public PLMs and in-house PLMs fine-tuned with Amazon internal data. The fine-tuned in-house PLM model shows a 27.4% NDCG improvement compared with the BERT. And we designed an end-to-end pipeline that incorporates model outputs into prior feature. The prior scores can be used to impact ranking, matching, and recommendation systems. We tested the prior in an online experiment, which led to a significant improvement of 0.08% in the search click rate and a 0.03% reduction in the search reformulation rate. Overall, our approach has significant implications for improving search ranking and matching applications.

## **KEYWORDS**

Neural Networks, Large Language Model, Query-to-Query, Distillation, E-Commerce, Search Ranking

#### **ACM Reference Format:**

Yupin Huang, Jiri Gesi, Xinyu Hong, Han Cheng, Kai Zhong, Vivek Mittal, Qingjun Cui, and Vamsi Salaka. 2023. Behavior-driven Query Similarity Prediction based on Pre-trained Language Models for E-Commerce Search . In Proceedings of The 46th International ACM SIGIR Conference on Research and Development in Information Retrieval Workshop On eCommerce (SIGIR eCom'23). ACM, New York, NY, USA, 10 pages. https://doi.org/10.1145/ nnnnnnn.nnnnnnn

SIGIR eCom'23, July 27, 2023, Taipei, Taiwan

© 2023 Association for Computing Machinery.

ACM ISBN 978-x-xxxx-x/YY/MM...\$15.00

https://doi.org/10.1145/nnnnnnnnnnn

## **1 INTRODUCTION**

Behavior features constructed based on user feedback towards corresponding queries are one of the most crucial features in ranking models [1]. They have been a key revenue driver in applications like search ranking and matching, click-through rate prediction, and sourcing. Though powerful, the user feedback signals are sparse. Taking Amazon's US website as an example, it receives several billion unique queries every year, but the majority of them do not have sufficient customer behavior signals (e.g., clicks, add-to-cart, and purchases) to build high-quality behavior features used in ranking. The same pattern happened on YouTube as well [5]. Thus, for long-tail unique queries, customer signals are too sparse to generate features. Although many queries are semantically similar [16] (for example, "acoustic noise-canceling panels", "soundproofing acoustic studio foam," and "sound-absorbing acoustic panels"), their corresponding signals differ significantly, resulting in unbalanced feature quality.

Pre-trained language models (PLMs) have a significant impact on query-related tasks. PLMs convert raw text into continuous, high-dimensional vectors that encode the semantic meaning of the text [19]. The distance (e.g., cosine similarity) between two vectors can measure whether the two queries are semantically related. We tested several PLMs, including BERT-base [8], Sentence-BERT [23] and InfoXLM [4] on a zero-shot setting. For the above mentioned query "acoustic noise-canceling panels", it introduces some defects like "noise canceling headphones" and "noise cancelling earbuds for sleep" which are undesirable. Some methods in e-commerce typically require several additional auxiliary tasks [31] to keep query intent or the creation of a query-product knowledge graph [13]. This is not practical to implement due to its complexity in generating training data with special requirements.

Our work leveraged the large amount of anonymized and aggregated customer behavior data to create training data and labels, then tested our model structures in several PLMs, including in-house PLMs trained with e-commerce data. We use this model to establish better query representation and ultimately improve feature coverage by mapping tail queries (usually longer, specific queries have low search volumes) to head queries (usually short, common queries have high search volumes) with better behavior signals. For production applications, we designed a two stage pipeline (retrieval

Permission to make digital or hard copies of all or part of this work for personal or classroom use is granted without fee provided that copies are not made or distributed for profit or commercial advantage and that copies bear this notice and the full citation on the first page. Copyrights for components of this work owned by others than ACM must be honored. Abstracting with credit is permitted. To copy otherwise, or republish, to post on servers or to redistribute to lists, requires prior specific permission and/or a fee. Request permissions from permissions@acm.org.



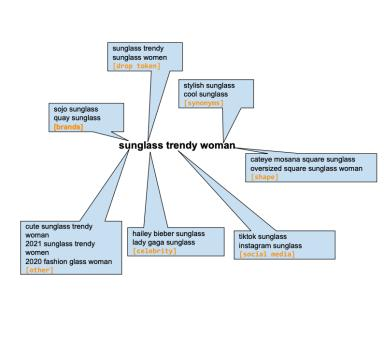


Figure 1: Example of candidate queries for "sunglass trendy woman"

and re-ranking) to incorporate the model outputs into behavior feature priors [3].

In this paper, we present three contributions:

- Introduced a straightforward yet effective method for collecting similar queries and creating labels from search logs only.
- Tested different model structures on several PLMs, including two in-house PLMs fine-tuned with Amazon internal data. Our experiments highlight the superior performance and necessity of the in-house PLM, with a 27.4% improvement in offline NDCG.
- Designed a method to extract similar query behavioral scores into priors used for product search ranking models. The online A/B test conducted on 100M search sessions achieved significant improvement in both the revenue-aware metrics and user-engagement metrics, with the search click rate increasing by 0.08% and the search reformulation rate decreasing by 0.03%. By adopting similar queries' behavioral signals, we also observed a significant reduction in search defects in production.

## 2 BACKGROUND AND RELATED WORK

#### 2.1 Query Normalization

Query normalization is important in helping match user queries with relevant products when the query contains different forms or alternative expressions of the same concept. It consists of some common techniques [18] including tokenization, filtering, and stemming. In e-commerce, the user queries are short in length, so we found via experiments that sorting tokens alphabetically within a query could further reduce the number of unique queries while maintaining a high level of precision at Amazon. Figure 1 (left) shows 37 user queries like "women trendy sunglasses", "womans sunglasses trendy", and "trendy woman sunglass", etc. After query normalization like filtering (e.g., women's -> women), stemming (e.g., women -> woman) and sorting tokens, they can all use one query, "sunglass trendy woman" to represent. This significantly facilitates customer feedback signal sharing for building behavior features. Though powerful, it is limited at the lexicon level and thus cannot establish associations with queries that contain different tokens. Figure 1(right) shows some semantically related queries grouped by different types that our work aims to generate on top of query normalization.

## 2.2 Query Rewriting

Query rewriting is a crucial aspect of information retrieval and ranking, and it has been an active research field [14, 21, 30]. Three primary rewriting techniques exist: replacement-based, generationbased, and retrieval-based methods. Replacement-based methods employ synonym replacement [15, 17] or query term-dropping [26]. Figure 1 (right) showed some results in the [synonyms] and [token drop] sections that can be achieved using the replacement-based method. But these methods could lead to some poorly rewritten queries like "trendy woman" or "stylish sunglass women" that may not reflect the actual terms customers use in real-world scenarios. Generation-based methods typically utilize Seq2Seq models [25] or transformer models (BERT [8] and GPT [22]), which lead to significant improvements compared to traditional rule-based and statistical methods. Zhang et al. [31] developed a multi-task learning model that predicts the target query while also fulfilling querymatching, category classification, and product name prediction tasks to preserve the query's shopping intent. However, this increases the original task's complexity and makes label collection more challenging. Another challenge with generation-based models is the long inference time. Hofstatter's analysis [10] on the Fusion-in-Decoder model shows that the decoding latency is 10X of encoding thus is hard to meet the online latency requirement for our applications. To simplify the training task and better leverage the power of pre-training PLMs, we choose a retrieval-based method and build our work on top of PLMs. This ensures that similar queries come from the pre-defined candidate set that has good customer signals.

Collecting labeled data for query rewriting can be challenging and expensive. E-commerce queries are usually short in length and lack customer shopping context; thus, it's difficult to set judgment standards and train people to generate consistent labels. This made the weakly supervised technique of mining query pairs from search logs [6, 7] a widely accepted approach. The implementation varies in practice. Ozertem et al. [20] collect customer-rewritten queries within the same session; Fujita et al. [9] use co-click data to gather similar queries with higher click data rankings; Baeza-Yates et al. [2] create query clusters by extracting tokens from queries and clicked URLs, then identify similar queries within the input query's corresponding cluster. In this work, we designed a divide-and-conquer method to collect similar query pairs that can be effectively applied to large amounts of data.

## **3 PROBLEM FORMULATION**

We formally define the problem of predicting query similarity based on customer behavior data in e-commerce applications. We denote all input queries of all users by Q, which consist of a collection of queries  $q_i$ . Given an input query  $q_i$ , there could exist a set of candidate query set  $C_i = \{c_1, c_2, ...\}$  from Q that are close to  $q_i$ . We train model to predict the similarity between  $q_i$  and each candidate query  $c_j$ , denoted as  $y_{ij}$ , ranging from 0 to 1. So the training data can be denoted as  $T = \{(q_i, c_j, y_{ij})\}_{i \in \{1, 2, ..., |C_i|\}}^N$ . In fact, it is not possible to generate a similarity score that precisely represents the relationship between two queries, as the actual score does not have a meaning in a real-world scenario. We tried to approximate this value by considering the co-purchase actions between them.

**Traning Label Design** To compute the similarity score  $y_{ij}$  between two queries  $(q_i, c_j)$ , we define two types of similarity between queries: overlap similarity (*OS*) and jaccard similarity (*JS*). We use S(q) to denote the unique purchased products from query q then *OS* is calculated by:

$$OS(q_i, c_j) = \frac{|S(q_i) \cap S(c_j)|}{\min(|S(q_i)|, |S(c_j)|)}$$
(1)

To prevent popular queries from dominating every query's candidate query list, we introduce *JS*. Popular queries are those that have many purchases of different products. For example, 'nike shoes' is a popular query that has many different products purchased. Since the denominator in *JS* uses the union of the purchased products from two queries, it tries to avoid every shoe- or Nike-related query having 'nike shoes' as the top similar candidate.

$$JS(q_i, c_{ij}) = \frac{|S(q_i) \cap S(c_j)|}{|S(q_i) \cup S(c_j)|}$$
(2)

We use the product of the two similarities as the label to represent the similarity between two queries.

$$QuerySimilarity(q_i, c_j) = OS(q_i, c_j) * JS(q_i, c_j)$$
(3)

We consider label  $y_{ij}$  to be close to 1 when queries  $q_i$  and  $c_j$  have the most co-purchased products overlap among other candidate queries, and close to 0 otherwise. We then create a model to fit on  $(q_i, c_j, y_{ij})$  to score the similarity between the two queries.

Once generate a candidate query set  $C_i$  for a given query  $q_i$ , we could combine the signals from each query in  $C_i$  to generate a prior score (details in Section 4.5). We then combine prior with query  $q_i$ 's behavioral signals to create a new ranking feature that is used in tree-based ranking models to improve ranking quality.

#### 4 METHODOLOGY

Our proposed framework (in Figure 2) consists of three main components: the input layer, the encoder layer, and the similarity calculation layer. We tested both bi-encoder (BE) and cross-encoder (CE) structures in the encoder layer.

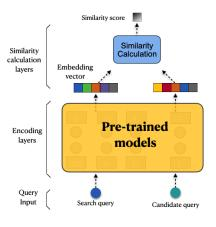


Figure 2: Q2Q model architecture

## 4.1 Input Layer

**Input Data** We use co-purchased products to bridge similar queries. After we retrieved a large pool of query pairs from the search log, we designed the following steps to filter and label the number of samples.

- The two queries had at least three different co-purchased products within a year. This is to prevent weak query pairs from being generated.
- (2) For each query, we rank its similar queries based on a defined QuerySimilarity score.

(3) For each query's ranked queries, we select the top 30<sup>1</sup> or top 60% queries. We chose the top 60% threshold here for very popular queries that could have thousands of similar queries.

**Model Input** For BE models, the search query and candidate query are fed separately into the pre-trained model, which outputs two separate embeddings. For CE models, we concatenate the two queries using the special tokens <CLS> and <SEP>. The input is like <CLS> Search Query <SEP> Candidate Query <SEP> and then feed it into pre-trained models.

## 4.2 Encoder Layer

4.2.1 *Bi-encoder model.* Under the bi-encoder structure (Figure 5 in Appendix A), each encoder uses a representation-based model that takes one query as input and outputs one feature embedding vector. Then, the generated embeddings of two queries can be fed into a simple dot product or perception to calculate the similarity. The advantage of a BE model is the low inference cost that enables online deployment with low latency requirements.

4.2.2 *Cross-encoder Model.* The CE model (Figure 6 in Appendix B) has multiple inputs, and they allow informational interactions at the early stage by leveraging their attention heads to exploit interquery interactions. This interaction can be as simple as feeding two connected feature embeddings into a multi-layer perceptron (MLP) or be more complex, such as leveraging an attention mechanism between two input queries.

4.2.3 *Pre-trained Language Model.* PLMs are trained on massive multi-lingual corpora from the internet and have proven to be foundational game-changers for various natural language processing (NLP) and natural language understanding tasks. Amazon, which operates in over 20 countries worldwide, has a vast amount of product abd search log data. Thus, within Amazon, we also have PLMs fine-tuned for e-commerce. Table 1 summarizes the four different PLMs we tested in this project.

- BERT base [8] is transformer model pre-trained on a large corpus of English data in a self-supervised fashion using a masked language modeling (MLM) objective.
- Sentence-BERT [23] is a project that aims to train sentence embedding models on very large sentence level datasets using a self-supervised contrastive learning objective. It is pretrained on a dataset of 1 billion sentence pairs, i.e. given a pair of sentences, the model should predict which is the actual pair of sentences from other sentences randomly paired in the dataset. This pre-training method is similar to the Q2Q model task.
- Amazon in-house PLM V1 (A-PLMv1) model [12] is pretrained using translation language modeling and MLM, which is trained on 1 billion distinct queries and 266 million parallel translations.

Table	1: PLM	Comparisons
-------	--------	-------------

Pre-trained model name	Number of layers	Hidden size	Self-attention heads	Param- -eters	Training method	Training data
BERT base	12	768	12	110M	MLM	Book Corpus of 11,038 books and English Wikipedia
Sentence-BERT	12	384	12	33M	contrastive learning	1B sentence pairs dataset
A-PLMv1	6	768	12	158M	MLM + TLM	1B distinct queries + 266M parallel translations
A-PLMv2	24	1024	16	300M	MLM	Amazon internal data

 Amazon in-house PLM V2 (A-PLMv2) model is obtained by continual pretraining public InfoXLM [4] on Amazon internal parallel data. InfoXLM is a multilingual and multimodal pre-trained model by Microsoft Research.

To generate the final embedding representation from different encoders, we explored using <CLS> special token embeddings and average pooling in our experiments.

#### 4.3 Similarity Calculation Layer

We calculated the similarity between the two generated embeddings using three methods: cosine similarity, MLP, and a combination of the two. Details of these methods are provided in Appendix C Figure 7.

## 4.4 Supervised Learning

- 4.4.1 Pointwise Training.
  - $y_{ij} \rightarrow (0, 1]$ , when  $q_i$  and  $c_{ij}$  have co-purchased products.
  - $y_{ij} \rightarrow 0$ , when  $q_i$  and  $c_{ij}$  have no co-purchased products.

During training, we artificially created negative pairs  $(q_i, c_{ij}, 0)$  where there was no co-purchase for  $q_i$  and  $c_{ij}$ , and mixed them with positive pairs  $(q_i, c_{ij}, y_{ij})$ , and trained a model on the label. During inference, we use the model to rank a list of candidates with the input form  $[(q_i, q_j)]$ . In this study, we use two different loss functions:

• Binary Cross Entropy Loss (BCE) [24]:

$$L_{\rm BCE} = -\frac{1}{N} \sum_{i=1}^{N} y_{ij} log(\hat{y_{ij}}) + (1 - y_{ij}) \cdot log(1 - \hat{y_{ij}})$$
(4)

• Mean Square Error Loss (MSE):

$$L_{\rm MSE} = \frac{1}{N} \sum_{i=1}^{N} (y_{ij} - \hat{y}_{ij})^2$$
(5)

4.4.2 Negative Contrastive Learning. To mine hard negative training pairs, we adopted Approximate nearest neighbor Negative Contrastive Learning (ANCE) [28] on our representation model to generate a set of negative candidates for a given query  $q_i$ . We denote  $Q_i$  to include one positive candidate  $q_i^+$  and K - 1 negative candidates  $\{q_{i1}^-, q_{i2}^-, ...\}$ . Then we use infoNCE [27] loss to optimize the negative log probability of identifying the positive sample  $q_i^+$ amongst noise samples.

<sup>&</sup>lt;sup>1</sup>We found that as we included more than 30 queries, the differences between the later ones were small and less relevant. We tested using the top 150 in model training and found the offline NDCG dropped by 1000 bps.

Behavior-driven Query Similarity Prediction based on Pre-trained Language Models for E-Commerce Search

$$\mathcal{L}_{\text{NCE}} = -\frac{1}{N} \sum_{t=1}^{N} \log \frac{\exp(y_i^+)}{\sum_{t=1}^{K} \exp(y_{it})}$$
(6)

#### 4.5 Application: Product Search Ranking

**Two Stage Q2Q Pipeline** CE models generally outperform BE models, but the computational cost increases significantly. For example, given 100 million search queries and 100 million historical candidate queries, the model will be called  $100M^2$  times and will take 100 million GPU-days. With an optimal 10x inference speed and 1000 GPUs, it will take 10,000 days to finish. So it is not practical to use it on a very large set of query candidates like the Amazon search scenario, where the number of queries to be ranked is on a million scale. To design an end-to-end framework, we employ a two-stage procedure (Figure 3): retrieval and reranking.

For the first stage, we select the best representation-based model and run every non-tail query through it to generate embedding. We built an ANN graph for fast retrieval. Here we choose to use PECOS-HNSW [29], a graph-based ANN library for large-scale vector-similarity search that achieves state-of-the-art performance on ANN benchmark evaluations, to index all these embeddings. For any given input query embedding, the similarity computation is conducted using the inner product.

In the second stage, after each query retrieves its top k (k = 300 in our experiments) most similar queries from the previous stage, we deploy the best performing interaction-based model to rerank the retrieved candidates and output similarity scores.

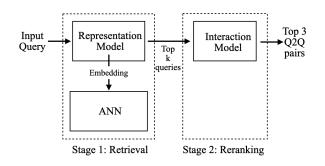


Figure 3: Retrieval-Reranking Pipeline

**Prior Calculation** To improve search ranking using the Q2Q model output, we designed a method to augment tail queries where behavior signals are sparse with prior scores. Prior score measures the initial likelihood of an event before observing any data, which is a key concept in Bayesian methods that are commonly adopted in combination with observed data to make predictions. For a given query *q*, the Q2Q model finds *q*'s similar queries  $C_q = \{c_1, ..., c_m\}$  sharing similar customer actions, then build the *Prior* with  $C_q$ 's behavior signals. For query *q* and a related product *p*, we use H(q, p) to represent their history signal score<sup>2</sup>. Then we have *Prior*(*q*, *p*) defined as:

$$Prior(q, p) = \frac{1}{|C_q|} \sum_{i \in [1,m]} H(c_i, p)$$
(7)

To calculate the final feature  $F(\cdot)$ , we combine the  $Prior(\cdot)$  with  $H(\cdot)$ :

$$F(q, p) = \alpha \cdot H(q, p) + (1 - \alpha) \cdot Prior(q, p) \cdot \beta$$
(8)

where  $\alpha$  is defined as:

$$\alpha = tanh \left[ \frac{min(\gamma, I_{q,p})}{min(\gamma, \max_{p} I_{q,p})} \right]$$
(9)

 $I_{q,p}$  denotes the number of impressions for product p under query q.  $\gamma$  is a constant to cap the very large numbers. We chose 10,000 here, and it depends on different application traffic. So  $\alpha$ is computed from query-product impressions. The more queryproduct impressions, the higher  $\alpha$  will be. It is used to balance the weight between observed historical signals and prior scores. We introduce  $\beta$  as the confidence rate used to further adjust the weight of prior.

#### **5 EXPERIMENTS AND EVALUATION**

## 5.1 Data Preparation

We utilized the anonymized Amazon search logs for our experiments. Compared to click signals, purchase signals are more sparse but of higher quality. To reduce the training data noise, we considered query similarity based on the customer's purchase signals only. And we aggregated at the (query, product) tuple across all search sessions recorded over a one year period. For example in search log, if a user searches "harry potter", then all the returned products from the search would be listed out as separate rows. And each row contains the elementary metrics associated with a query-product impression and its subsequent actions (click, add-to-cart, purchase). The intuition is that if two different queries lead to purchases of the same product, these queries are likely to represent similar customer intentions.

Figure 4 illustrates an example of query-pairs scoring overview. We have "full size bed sheet" and "cookie sheet pan" as input queries with six candidate queries. For "full size bed sheet", three of them have the same product purchase history. The thicker the line, the more co-purchases there are between them. The connected queries are used as positive samples and are assigned a similarity score. Similarly, for "cookie sheet pan", there are three queries with copurchased products. Using this method, we build a group of positive samples for the query. For negative samples, we randomly pair two queries that do not have any co-purchased product history.

To improve the recall at the retrieval stage, we adopted noise contrastive learning to mine hard negative pairs from ANN retrieval results using our initial representation model.

#### Data Example

Table 2 presents the top queries that have similar purchase histories with the "goya lady fingers". "Lady finger" is a type of sponge cake biscuits and "goya" is the brand name. In the "candidate query" column, we observe that the top-ranked queries include "lady fingers for tiramisu prime", "ladyfinger cookies". It is not straightforward to consider "goya lady finger" and "tiramisu cookies" as similar

 $<sup>^2</sup>H(q,p)$  is a weighted combination of clicks, adds and purchases of the (q, p) pair, normalized by the sum of its impressions and a query-level constant

Yupin Huang, Jiri Gesi, Xinyu Hong, Han Cheng, Kai Zhong, Vivek Mittal, Qingjun Cui, and Vamsi Salaka

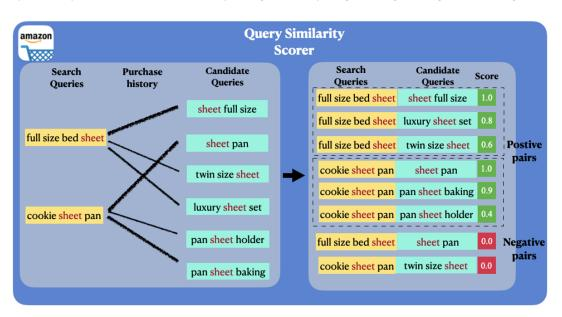


Figure 4: Overview of query pairs scoring schema

input query	candidate query	Number of co_purchase	Number of union purchase	Number of minimum purchase	Jaccard similarity	Overlap similarity	Target
goya lady fingers	lady fingers for tiramisu prime	9	42	12	0.214	0.75	0.161
goya lady fingers	lady finger cookies for tiramisu	8	34	12	0.235	0.67	0.157
goya lady fingers	ladyfinger cookies	8	58	12	0.138	0.67	0.092
goya lady fingers	sponge fingers biscuit	4	18	10	0.222	0.4	0.088

18

4

Table 2: Training Data Example of 'goya lady fingers'

queries at a lexical level. But rich behavior signals show the two queries share similar purchased products, thus teaching the model to learn this semantic level similarity.

lady fingers for trifle

#### Scalability Challenge

goya lady fingers

When the search logs have billions of unique query product pairs, using the Cartesian product directly on all the queries would yield over a trillion query pairs, resulting in an out-of-memory issue. To reduce enormous communications between nodes and fully leverage the parallel computation power in Spark, we aggregate the query-product pairs at the product level and then enumerate query pairs from all the corresponding products. The greater the number of related queries for a product, the longer the enumeration time. Thus, we implemented the divide-and-conquer strategy for this task. We bucketed the product based on the number of corresponding queries and then triggered the enumeration process. However, there are some very popular products with a high number of related queries. We first did a sampling of queries, then triggered this process to save computation time.

#### **Final Dataset**

Table 3 shows the details of the training, validation, and test data. For the training data, there were 1.67 billion query pairs with 27.9 million unique input queries. For validation data, there were 687,300 pair queries and 22,910 unique input queries. We have two test data sets. A small test set can be used to quickly test model performance as well as the best checkpoint selection. A large test set is needed to evaluate the performance of a large pool and generate stable scores for model comparisons.

0 2 2 2

10

0.088

0.4

#### Table 3: Datasets used in this project

	Number of rows	Unique query1	
Training	1.67 billion	27.9 million	
Validation	687,300	22,910	
Test (Small)	7,083	284	
Test (Large)	21 million	379,358	

## 5.2 Offline Evaluation Metric

In this study, we use Recall@100, 1000 and NDCG@3 (Normalized Discounted Cumulative Gain [11]) to evaluate the model's performance. Recall is to measure the retrieval stage performance for the representation-based model. NDCG is to measure the reranking stage performance, and we chose 3 here to align with our downstream applications for computing the prior score. In our task, the

Behavior-driven Query Similarity Prediction based on Pre-trained Language Models for E-Commerce Search

Model name	Model	NDCG@3	Gain	
	Encoder backbone	Encoder finetuned		
Q2Q	random init	Т	0.5713	-
bBv1	BERT-base	F	0.6748	10.35%
bBv2	DER I-Dase	Т	0.6912	11.99%
bSTv1	Sentence-BERT	F	0.6650	9.37%
bSTv2	Semence-DEK1	Т	0.7275	15.62%
bAv1	A-PLMv1	F	0.6861	11.48%

#### Table 4: Bi-encoder models. In Encoder finetuned column, T denotes True and F denotes False.

Table 5: Cross-encoder models. For interaction layers, all use "MLP+cos" means a concatenation of MLP output (a score) and<br/>cos-sim output, followed by a 2-to-1 layer.

Model name		NDCG@3	Gain		
	Encoder backbone	Encoder finetuned	Interaction Layers		
cBv1	BERT-base	F	MLP	0.6319	-
cBv2	DER I-Dase	F	MLP+cos	0.6395	0.76%
cSTv1	Sentence-BERT	F	MLP	0.6780	4.61%
cSTv2	Semence-DEK1	F	MLP+cos	0.7286	9.67%
cBv3	BERT-base	Т	MLP+cos	0.7122	8.03%
cSTv3	Sentence-BERT	Т	MLP+cos	0.7450	11.31%
cAv2	A-PLMv2	Т	MLP+cos	0.7968	16.49%

Table 6: Comparison of cross-encoder teacher and the distilled bi-encoder student.

Note	encoder	finetuned on	architecture	loss	train	inference	NDCG@3	row
cAv2 (teacher)	A-PLMv2	hard label	CE	MSE	-	-	0.7968	1
benchmark1	Sentence-BERT	zero-shot	BE	-	-	cos	0.6395	2
benchmark2	Sentence-BERT	hard label	BE	BCE	cos	cos	0.6875	3
student1	A-PLMv2	cAv2 score	BE	BCE	MLP	cos	0.7240	4
student2	A-PLMv2	cAv2 score	BE	BCE	MLP	MLP	0.7780	5

rank of the relevant queries is more important than the actual prediction score. So we choose NDCG as it accumulates gain from the top of the query list to the bottom, with the gain of each result discounted at lower ranks. The metric ranges from 0 to 1.

## 5.3 Offline Evaluation

We trained models using different combinations of model components, including BE and CE structure in the encoder layer, and MLP and Cosine similarity in the similarity calculation layer.

#### Table 7: Models Recall with different techniques

Note	Model name	Recall@100	Recall@1000
baseline	bi-q2q	0.59	0.92
+weight	w-bi-q2q	0.64	0.92
+ANCE	ANCE-w-bi-q2q	0.78	0.94

**BE Model Comparisons** Table 4 shows the NDCG@3 metric on BE models with cosine similarity for interaction. We found that 1) Using the Q2Q model train from scratch as a baseline, the models using PLMs as the backbone have lifted the NDCG range from 937 bps to 1562 bps. 2) Using our behavioral-driven query pairs to fine-tune PLMs improved the performance, ranging from 2.4% to 9.4% (compare bBv1 vs. bBv2 and bSTv1 vs. bSTv2). Specifically, the best BE model, bSTv2 outperformed the vanilla Q2Q model by 27.4%.

**CE Model Comparisons** Under the CE model (Table 5) structure, we first frozen the encoder and tested different interaction layers. We found combining MLP and cosine similarity, followed by a 2-to-1 layer, is better than MLP or cosine similarity individually. And the best CE model, cAv2 (using Amazon's in-house A-PLMv2), outperformed cBv1 (using BERT-base) with an improvement of 26%. In addition, our evaluation shows that the model training using A-PLMv2 is not sensitive to loss (MSE, BCE) or pooling choices (avg, cls).

**Distillation** We further evaluated whether we could improve BE model performance by distilling the best CE model, cAv2.Instead of using hard labels from the original training data, we use cAv2 to generate soft labels for student models. Table 6 shows that the BE student1 outperforms the benchmark2 fine-tuned with hard labels by 300 bps (rows 3, 4), but still trails the CE teacher by 700bps (rows 1, 4). With one more linear layer to allow more embedding interaction, the model narrows the gap and trails the CE teacher by 180 bps (rows 1, 5). As expected, fine-tuning public Sentence-BERT Yupin Huang, Jiri Gesi, Xinyu Hong, Han Cheng, Kai Zhong, Vivek Mittal, Qingjun Cui, and Vamsi Salaka

Results in this ablation study all use these configs: BE architecture, train with one MLP layer and BCE loss						
Note	encoder	finetuned on	interaction (inference) NDCG@3		1	
initial backbone	InfoXLM	zero-shot	cos	0.63689	2	
+ pretrain	A-PLMv2	zero-shot	cos	0.67044	3	
+ finetune	A-PLMv2	hard label	cos	0.71784	4	
+ distillation	A-PLMv2	cAv2	cos	0.72396	5	
benchmark	Sentence-bert	zero-shot	cos	0.6395	6	
benchmark	Sentence-bert	hard label	cos	0.6875	7	
CE teacher	A-PLMv2	hard label	-	0.7968	8	
	A-PLMv2	cAv2	MLP	0.77803	9	
other configs	InfoXLM	hard label	cos	0.64157	10	
other configs	InfoXLM	hard label	MLP	0.68549	11	
	A-PLMv2	hard label	MLP	0.78599	12	

#### **Table 8: Ablation Study**

using our label improved the performance by 7.5%. And replacing cosine similarity with MLP brings a 7.5% gain (rows 4, 5) on the distilled student model.

**Model Recall** In Table 7, the recall@100 for the initial trained representation model is 0.59. To improve the model recall, we first add the label as weight in training, and the recall increases to 0.64. After we introduce the ANCE technique with the negative queries coming from the model's retrieval phase, the recall at 100 reaches 0.78 with 32% improvement compared with baseline.

## 5.4 Ablation Studies

To better understand the impact of the backbone models, pretraining, finetuning, and distillation. We conducted a series of evaluations on our models trained with BE architecture, measured by NDCG@3. We measured whether Amazon's in-house PLM provided additional benefits over its parent, InfoXLM. In Table 8, specifically, we observed that pretraining with Amazon query/product datasets brings 340 bps lift (rows 2, 3) to 1000 bps lift (rows 11, 12). For Q2Q tasks, when find-tuned on Sentence-BERT and A-PLMv2 with hard label, A-PLMv2 has 303bps lift over Sentence-BERT. On the other hand, fine-tuning the behavior signal brings an additional 470 bps lift (rows 3, 4). Distillation brings an additional 60 bps lift (rows 4, 5). Surprisingly, we found the simple MLP layer on top of the BE layer could bring the model to similar performance as the best CE model with negligible differences of 11 bps (rows 8, 12).

#### 5.5 Production Experiment Results

Using the two-stage Q2Q pipeline, we conducted an online A/B test on the Amazon US website for one week on 100 million search sessions at a 5% level of significance. We use the best BE model, bSTv2, in the retrieval stage and the best CE model, cAV2, in the reranking stage. The model yielded significant revenue wins and significantly reduced search defects, along with other search-related metrics improvements, including the number of searches increasing by 0.03%, search page clicks increasing by 0.08%, search reformulation rate decreasing by 0.03%, and the average click depth decreasing by 0.05%.

In particular, this experiment shows a stronger improvement in clothing and fashion-related shopping categories across all the metrics, than other categories. The stats show that these categories have a lower conversion rate than electronics and kitchens. We conjecture that these significant wins are due to the fact that the prior scores powered by the Q2Q model provide customers with more related choices to browse and select. With the Q2Q augmentation, we are able to improve this capacity and thus gain more customer purchases.

#### 6 CONCLUSION

In this study, we present a query similarity prediction framework that leverages behavior data. We first mine the query pairs from the yearly aggregated logs and design the training labels that can approximate their similarities. These query pairs could go beyond the semantic level when fused with domain-specific knowledge. For example, the behavior data could link "cheap" with "amazon basic" and have better domain-specific token representations like "amazon", "prime", "gift card", and "brands". Then, we explored various model components and compared their performance on both public and Amazon in-house PLMs. The model fine-tuned on Amazon's in-house PLM has improved 27.4% over the BERT baseline. To improve ranking quality in e-commerce, we designed an end-to-end pipeline to utilize the model output to build prior behavior features. The online experiments conducted in the US showed significant improvements in search click rates and defect reduction.

Our work provides a practical solution to leverage similar queries to improve search ranking in e-commerce settings. This study emphasizes the value of combining customer behavior signals, which contain precise and up-to-date knowledge, with the general knowledge provided by PLMs. And we selectively combined them for different applications with different latency requirements. While CE models generally exhibited superior performance to BE models, we found that with distillation techniques and combining MLP on top of the best-performing BE model, we could achieve similar performance as a CE model. This combination not only leads to better precision in downstream applications but also facilitates online deployment.

## 7 ACKNOWLEDGEMENTS

This work builds on top of the work that has been done at Amazon Search. Special thanks to Wei-Cheng Chang, Jyun-Yu Jiang, Behavior-driven Query Similarity Prediction based on Pre-trained Language Models for E-Commerce Search

Choon-Hui Teo, Saeedeh Salimianrizi, Christopher Fayoux, Mackie Hembrador, Anurag Shiv, Kang Wang, Ram Kandasamy, Ruirui Li, Haoming Jiang, Yifan Gao, Qingyu Yin, Cuize Han, Zhengyang Wang, Chen Luo, Xiaojie Wang, Ziqi Zhang and Hsiang-Fu Yu.

#### REFERENCES

- AGICHTEIN, E., BRILL, E., AND DUMAIS, S. Improving web search ranking by incorporating user behavior information. In Proceedings of the 29th annual international ACM SIGIR conference on Research and development in information retrieval (2006), ACM, pp. 19–26.
- [2] BAEZA-YATES, R., HURTADO, C., AND MENDOZA, M. Query recommendation using query logs in search engines. In *EDBT* (2004), Springer, pp. 588–596.
- [3] BAYES, T. An essay towards solving a problem in the doctrine of chances. Philosophical Transactions of the Royal Society of London 53 (1763), 370–418.
- [4] CHI, Z., DONG, L., WEI, F., YANG, N., SINGHAL, S., WANG, W., SONG, X., MAO, X.-L., HUANG, H., AND ZHOU, M. InfoXLM: An information-theoretic framework for cross-lingual language model pre-training. In Proceedings of the 2021 Conference of the North American Chapter of the Association for Computational Linguistics: Human Language Technologies (Online, June 2021), Association for Computational Linguistics, pp. 3576–3588.
- [5] COVINGTON, P., ADAMS, J., AND SARGIN, E. Deep neural networks for youtube recommendations. In Proceedings of the 10th ACM conference on recommender systems (2016), pp. 191–198.
- [6] CUI, H., WEN, J.-R., NIE, J.-Y., AND MA, W.-Y. Probabilistic query expansion using query logs. In WWW (2002), ACM, pp. 325–332.
- [7] DEHGHANI, M., ZAMANI, H., SEVERIN, A., KAMPS, J., AND CROFT, W. B. Neural ranking models with weak supervision, 2017.
- [8] DEVLIN, J., CHANG, M.-W., LEE, K., AND TOUTANOVA, K. Bert: Pre-training of deep bidirectional transformers for language understanding. arXiv preprint arXiv:1810.04805 (2018).
- [9] FUJITA, S., DUPRET, G., AND BAEZA-YATES, R. Semantics of query rewriting patterns in search logs. In Proceedings of the fifth workshop on Exploiting semantic annotations in information retrieval (ESAIR '12) (New York, NY, USA, 2012), Association for Computing Machinery, pp. 7–8.
- [10] HOFSTÄTTER, S., CHEN, J., RAMAN, K., AND ZAMANI, H. Fid-light: Efficient and effective retrieval-augmented text generation, 2022.
- [11] JÄRVELIN, K., AND KEKÄLÄINEN, J. Cumulated gain-based evaluation of ir techniques. 422–446.
- [12] JIANG, H., CAO, T., LI, Z., LUO, C., TANG, X., YIN, Q., ZHANG, D., GOUTAM, R., AND YIN, B. Short text pre-training with extended token classification for e-commerce query understanding, 2022.
- [13] KUMAR, L., AND SARKAR, S. Neural search: Learning query and product representations in fashion e-commerce, 2021.
- [14] LIN, S.-C., YANG, J.-H., NOGUEIRA, R., TSAI, M.-F., WANG, C.-J., AND LIN, J. Multistage conversational passage retrieval: An approach to fusing term importance estimation and neural query rewriting. ACM Transactions on Information Systems (TOIS) 39, 4 (2021), 1–29.
- [15] LU, H., XU, Y., YIN, Q., CAO, T., ALEKSANDROVSKY, B., SONG, Y., FAN, X., AND YIN, B. Unsupervised synonym extraction for document enhancement in e-commerce search.
- [16] MAJI, S., KUMAR, R., BANSAL, M., ROY, K., KUMAR, M., AND GOYAL, P. Addressing vocabulary gap in e-commerce search. In Proceedings of the 42nd International ACM SIGIR Conference on Research and Development in Information Retrieval (2019), pp. 1073–1076.
- [17] MANDAL, A., KHAN, I. K., AND KUMAR, P. S. Query rewriting using automatic synonym extraction for e-commerce search. In eCOM@ SIGIR (2019).
- [18] MANNING, C. D., RAGHAVAN, P., AND SCHÜTZE, H. Introduction to Information Retrieval. Cambridge University Press, 2008.
- [19] MIKOLOV, T., SUTSKEVER, I., CHEN, K., CORRADO, G. S., AND DEAN, J. Distributed representations of words and phrases and their compositionality. In Advances in Neural Information Processing Systems (NIPS) (2013), pp. 3111–3119.
- [20] OZERTEM, U., CHAPELLE, O., AND DONMEZ, P. Learning to suggest: A machine learning framework for ranking query suggestions. In Proceedings of the 35th international ACM SIGIR conference on Research and development in information retrieval (2012), pp. 25–34.
- [21] PAPAKONSTANTINOU, Y., AND VASSALOS, V. Query rewriting for semistructured data. ACM SIGMOD Record 28, 2 (1999), 455–466.
- [22] RADFORD, A., WU, J., CHILD, R., LUAN, D., AMODEI, D., AND SUTSKEVER, I. Language models are unsupervised multitask learners.
- [23] REIMERS, N., AND GUREVYCH, I. Sentence-bert: Sentence embeddings using siamese bert-networks. In Proceedings of the 2019 Conference on Empirical Methods in Natural Language Processing (2019).
- [24] SHANNON, C. E. A mathematical theory of communication. The Bell System Technical Journal 27, 3 (1948), 379–423.
- [25] SUTSKEVER, I., VINYALS, O., AND LE, Q. V. Sequence to sequence learning with

neural networks. arXiv preprint arXiv:1409.3215 (2014).

- [26] TAN, Z., XU, C., JIANG, M., YANG, H., AND WU, X. Query rewrite for null and low search results in ecommerce. In eCOM@ SIGIR.
- [27] VAN DEN OORD, A., LI, Y., AND VINYALS, O. Representation learning with contrastive predictive coding, 2019.
- [28] XIONG, L., XIONG, C., LI, Y., TANG, K.-F., LIU, J., BENNETT, P., AHMED, J., AND OVERWIJK, A. Approximate nearest neighbor negative contrastive learning for dense text retrieval, 2020.
- [29] YU, H.-F., ZHONG, K., AND DHILLON, I. Pecos: Prediction for enormous and correlated output spaces. In Proceedings of the 28th ACM SIGKDD Conference on Knowledge Discovery and Data Mining (2020).
- [30] YU, S., LIU, J., YANG, J., XIONG, C., BENNETT, P., GAO, J., AND LIU, Z. Few-shot generative conversational query rewriting. In Proceedings of the 43rd International ACM SIGIR conference on research and development in Information Retrieval (2020), pp. 1933–1936.
- [31] ZHANG, M., WU, Y., RUSTAMOV, R., ZHU, H., SHI, H., WU, Y., TANG, L., ZHANG, Z., AND WANG, C. Advancing query rewriting in e-commerce via shopping intent learning. In *Proceedings of the 2022 ACM SIGIR Conference on Research and Development in Information Retrieval* (New York, NY, USA, 2022), ACM, p. 9.

## A BI-ENCODER Q2Q MODEL

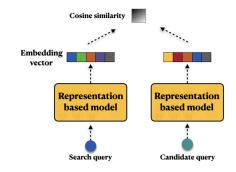


Figure 5: Bi-encoder Q2Q model

## **B** CROSS-ENCODER Q2Q MODEL

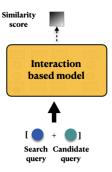


Figure 6: Cross-encoder Q2Q model

## C SIMILARITY LAYER

Yupin Huang, Jiri Gesi, Xinyu Hong, Han Cheng, Kai Zhong, Vivek Mittal, Qingjun Cui, and Vamsi Salaka

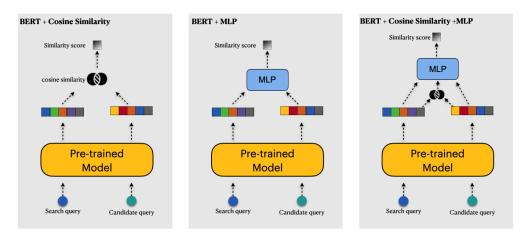


Figure 7: 3 approaches to calculate similarity layer